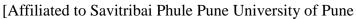



Mahatma Gandhi Vidyamandir's ARTS, SCIENCE AND COMMERCE COLLEGE, HARSUL

TAL-TRYAMBAKESHWAR, DIST-NASHIK (M. S.) 422204





Feedback System

Institution obtains feedback on the academic performance and ambience of the institution from various stakeholders, such as Students, Teachers, Alumni etc. and action taken report on the feedback is made available on institutional website.

Feedback Analysis & Action Taken Report

(Aca Year. 2021-22)

CANDHI VIOLEN MARINE MA

Mahatma Gandhi Vidyamandir's

Arts, Science and Commerce College Harsul Tal- Tryambakeshwar, Dist- Nashik (M.S.) 422204

(Affiliated to the **S.P. Pune University** (PU/NS/ASC/048 (1993)

Website: https://mgvharsulsr.kbhgroup.in E -mail: harsulcollege@gmail.com



Feedback- Action Taken Report

Aca. Year. 2021- 2022

The feedbackon curriculum received from various stakeholders was analyzed accordingly. The Analysis Report was discussed in the IQAC meeting and was forwarded to College Development Committee for consideration and suggestions. The IQAC considered the suggestions and then the appropriate action is taken.

Feedback	Suggestion Received	Action Taken		
Received From				
Students	More use of ICT tools in	The college increased the use of ICT tools in		
	teaching learning	teaching-learning process.		
	Need for the credit courses to be	the college has conducted 'Cyber Security		
	conducted according to CBCS	Workshop' of 2 credits.		
	pattern			
	StudentsDemand of	After Pandemic, College has been		
	Offline/Online lectures.	Conducting offline Lectures for Students who		
		have been Vaccinated, and also online		
		lectures and webinars.		
	To increase the quantity of	The College has demanded the necessary		
	Laboratory equipment.	equipment for Science laboratories.		
	Field visits need to be	Study tours and Field visits were organized		
	organized for experimental	by departments of Marathi, Hindi, English,		
	learning	Geography, Chemistry.		
		The college has organized various workshops		
	Increase the number of lectures	and Guest lectures on Career Guidance and		
	on Career Guidance and	Competitive Exam.		
	Competitive exam Guidance			
Teachers	Permission to Participate in	The teachers started participating in Faculty		
	Faculty Development	Development Programmes to update their		
	Programmes	knowledge in terms of the syllabus content		
		and research.		
Alumni	Need of registered Alumni	The proposal to register the Alumni		
	Association	Association has been prepared and submitted		
		to the District Register office		

CO-ORDINATOR IQAC

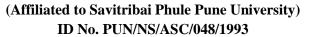
Arts, Science & Commerce College, Harsul, Tal.Tryambakeshwar, Dist.Nashik DNo.
DNo.
DNo.
PUNS/ASC/
O 48/(1993)
Harsul/Nashik
Maharashtra

(Dr. M. R. Deshmukh)

Principal
M. G. Vidyamandir's
Art's, Science & Commerce College
Harsul, Tal. Tryambakeshwar Dist. Nashik

Mahatma Gandhi Vidyamandir's Arts, Science and Commerce College, Harsul

Tal-Tryambakeshwar, Dist, Nashik, MS-422209



Phone: 02558-227292 Mob No. 9011027608 Web: mgvharsulsr.kbhgroup.in email- harsulcollege@gmail.com

Feedback Analysis

[Academic Year 2021-2022]

The feedback on curriculum was collected through online mode from all the stakeholders in the academic year 2020-21. Feedback forms are available on the college website and the stakeholders- Students, Teacher and Alumni etc- gave their online response using the given web links.

Feedback Type: Online

Direct Link URL: Links for Stakeholders

For m	Name of the Stakeholder	Link for Google Form
A	Feedback on Curriculum by Students	https://docs.google.com/forms/d/e/1FAIpQLScHaWvLDczLFwb502FE DOy-e1yIFSvUxoj6RjAJg0G-uBam_w/viewform?usp=share_link
В	Feedback on Curriculum by Teacher	https://docs.google.com/forms/d/e/1FAIpQLScdRj1tESBic- UFBkPaV84ILpjm6Mb5LqZ39Wqcahzt3Xvbmw/viewform?usp=share link
С	Feedback on Curriculum by Alumni	https://docs.google.com/forms/d/e/1FAIpQLScdRj1tESBic- UFBkPaV84ILpjm6Mb5LqZ39Wqcahzt3Xvbmw/viewform?usp=share link



Feedback Analysis

Sr.	Feedback Category	Response Recorded	Average Opinions in
No			Percentage
1	Students Feedback	101	88.75%
2	Teachers Feedback	12	100%
3	Alumni Feedback	17	84.33%

Scale of Opinion of Stakeholders

Scale of Opinions of Stakeholders (Students, Teachers, Alumni, Employers)						
A B C D						
100-80 79-60 59-40 >40						

Average Rating of Stakeholders Feedback Response found to 86.1

Scale of Opinion of all Stakeholders found to be at Rank A (100-80)

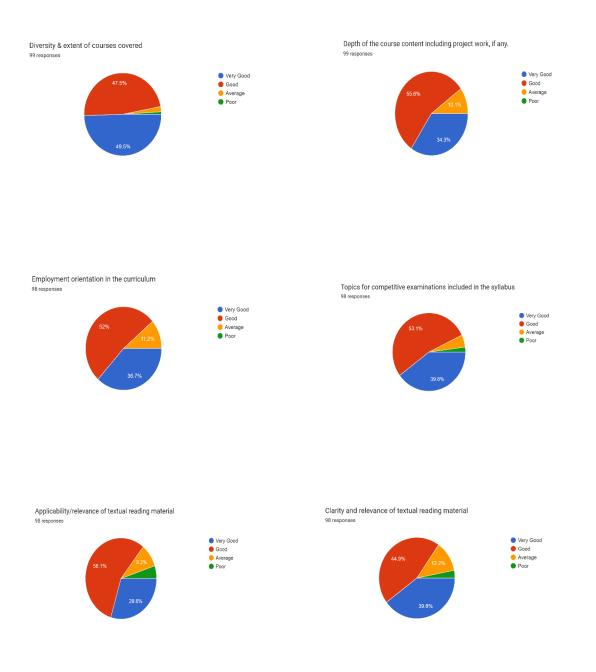
(A) Analysis Report of Students' Feedback on Curriculum

Feedback was collected from the students about the various aspects such as, curriculum, facilities available, quality of teaching by feedback committee under the guidance of IQAC. Total 101 students responded through online process. Following are the findings of the feedback collected and analysis of the same.

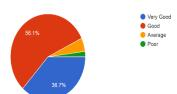
Que.	Suggestions by	Opinions of the Students in Percentage				Scale of	% of
No.	Stakeholders					Opinion	Opinion
		A	В	С	D		
1	Diversity &	Very Good	Good	Average	Poor	Very Good	97%
	extent of	49.5 %	47.5%	2%	1%	& Good	
	courses covered						
2	Depth of the	Very Good	Good	Average	Poor	Very Good	89%
	course content	34.3%	55.6%	10.1%	Nil	& Good	
	including						
	project work, if						
	any.						
3	Employment	Very Good	Good	Average	Poor	Very Good	88.7

orientation in	36.7%	52%	11.2%	0.1	& Good	
the curriculum						
Topics for	Very Good	Good	Average	Poor	Very Good	92.9%
competitive	39.8	53.1%	5.1%	2%	& Good	
examinations						
included in the						
syllabus						
Applicability/re	Very Good	Good	Average	Poor	Very Good	85.7%
levance of	29.6%	56.1%	9.2%	5.1	& Good	
textual reading						
material						
Clarity and	Very Good	Good	Average	Poor	Very Good	84.7%
relevance of	39.8%	44.9%	12.2%	3.1%	& Good	
textual reading						
material						
Extent of	Very Good	Good	Average	Poor	Very Good	92.8
participatory/e					& Good	
xperiential	36.7%	56.1%	5.1%	2%		
learning and						
student						
involvement.						
Scope for the	Very Good	Good	Average	Poor	Very Good	83.5%
use of ICT	20.00/	54.60/	0.20/	7.20/	& Good	
	28.9%	34.6%	9.3%	7.2%		
Research	Very Good	Good	Average	Poor	Very Good	87.5%
orientation	27.1%	60.4%	10.4%	2.1%	& Good	
obtained during						
the programme						
Overall	Very Good	Good	Average	Poor	Very Good	85.7%
evaluation					& Good	
process.	39.8%	45.9%	9.2%	5.1%		
		Average	$\frac{ }{\text{e Rating}} = 88.$.75		
	the curriculum Topics for competitive examinations included in the syllabus Applicability/re levance of textual reading material Clarity and relevance of textual reading material Extent of participatory/e xperiential learning and student involvement. Scope for the use of ICT Research orientation obtained during the programme Overall evaluation	the curriculum Topics for Very Good competitive 39.8 examinations included in the syllabus Applicability/re levance of textual reading material Clarity and Very Good relevance of textual reading material Extent of yery Good participatory/e xperiential learning and student involvement. Scope for the use of ICT Research Very Good orientation obtained during the programme Overall evance of Very Good evaluation Very Good Very Good 27.1%	the curriculum Topics for Very Good Good competitive examinations included in the syllabus Applicability/re levance of textual reading material Clarity and relevance of textual reading material Extent of participatory/e xperiential learning and student involvement. Scope for the use of ICT Research Very Good Good Good orientation obtained during the programme Overall evance of Yery Good Good Good evaluation process. 39.8% 53.1% 53.1% 53.1% 56.1% 56.1% 56.1% 56.1% 56.1% 56.1% 56.1% 56.1% 60.4% 60.4% 60.4% 60.4% 60.4% 60.4%	Topics for competitive examinations included in the syllabus Applicability/re levance of textual reading material Clarity and relevance of textual reading material Extent of participatory/e xperiential learning and student involvement. Scope for the use of ICT Research orientation obtained during the programme Overall evanuations of textual reading material Very Good Good Average 39.8% 44.9% 12.2% 44.9% 12.2% Average Average 56.1% 5.1% 5.1% Average 56.1% 5.1% Average 44.9% 56.1% 5.1% 5.1% 60.4% 10.4% Average 45.9% 9.2%	Topics for competitive examinations included in the syllabus Applicability/re levance of textual reading material Clarity and relevance of textual reading material Extent of participatory/e xperiential learning and student involvement. Scope for the use of ICT Research orientation obtained during the programme Overall evaluation Very Good Good Average Poor Average Poor Poor Poor Poor Poor Poor Poor Poo	the curriculum Topics for Competitive examinations included in the syllabus Applicability/re levance of textual reading material Clarity and relevance of textual reading material Extent of participatory/e xperiential learning and student involvement. Scope for the use of ICT Research orientation obtained during the programme Overall evaluation process. Typical poor of the very Good of the programme overall evaluation process. Very Good of Good Average of Good Overall ovaluation of Good Average of Good Overall ovaluation of Good Average of Good

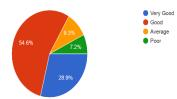
Graphical Representation of Students Feedback 2021-2022



Extent of participatory/experiential learning and student involvement. 98 responses



Scope for the use of ICT 97 responses



Research orientation obtained during the programme 96 responses













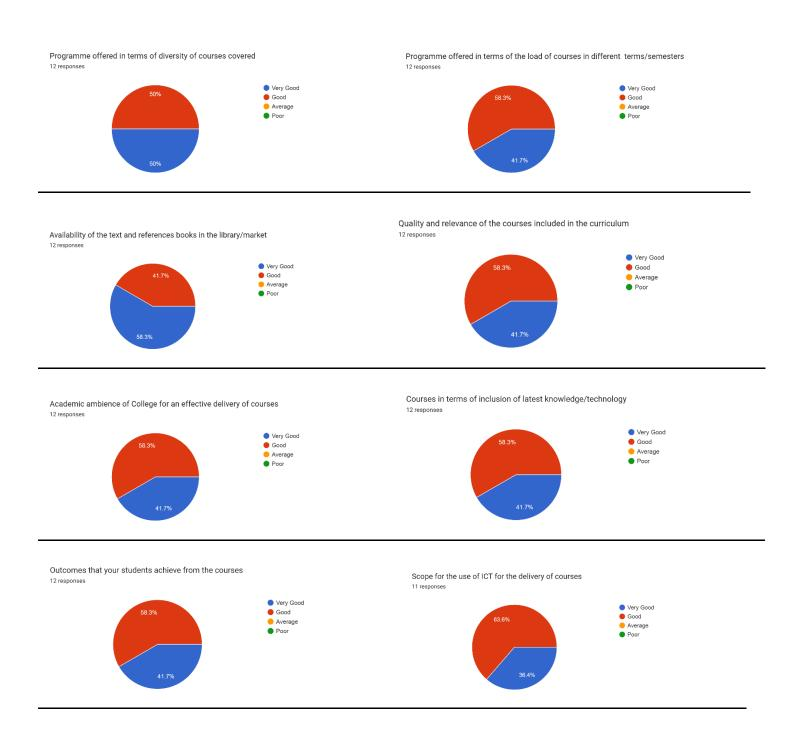
(B) Analysis Report of Teacher's Feedback on Curriculum

Feedback was collected from the teachers about the various aspects such as, curriculum, facilities available, quality of teaching by feedback committee under the guidance of IQAC. Total 12 teachers responded through online process. Following are the findings of the feedback collected and analysis of the same:

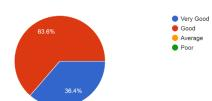
Que.	Suggestions	Opinions of the Students in Percentage				Scale of	% of
No.	by				Opinion	Opinion	
	Stakeholders	A	В	С	D		
1	Programme	Very Good	Good	Average	Poor	Very Good	100
	offered in	50	50	Nil	Nil	& Good	
	terms of						
	diversity of						
	courses						
	covered						
2	Programme	Very Good	Good	Average	Poor	Very Good	100
	offered in	41.7	58.3	Nil	Nil	& Good	
	terms of the						
	load of courses						
	in						
	different term						
	s/semesters						
3	Availability of	Very Good	Good	Average	Poor	Very Good	100
	the text and	58.3	41.7	Nil	Nil	& Good	
	references						
	books in the						
	library/marke						
	t						
4	Quality and	Very Good	Good	Average	Poor	Very Good	100
	relevance of	41.7	58.3	Nil	Nil	& Good	
	the courses						
	included in the						
	curriculum						

5	Academic	Very Good	Good	Average	Poor	Very Good	100	
	ambience of	41.7	58.3	Nil	Nil	& Good		
	College for an							
	effective							
	delivery of							
	courses							
6	Courses in	Very Good	Good	Average	Poor	Very Good	100	
	terms of	41.7	58.3	Nil	Nil	& Good		
	inclusion of							
	latest							
	knowledge/te							
	chnology							
7	Outcomes that	Very Good	Good	Average	Poor	Very Good	100	
	your students					& Good		
	achieve from	41.7	58.3	Nil	Nil	-		
	the courses							
8	Scope for the	Very Good	Good	Average	Poor	Very Good	100	
	use of ICT for	26.4	(2.6	NT'1	NT'1	& Good		
	the delivery of	36.4	63.6	Nil	Nil			
	courses							
9	Overall	Very Good	Good	Average	Poor	Very Good	100	
	transformatio	36.4	63.6	Nil	Nil	& Good		
	n of students							
	after the							
	completion of							
	course							
10	Overall	Very Good	Good	Average	Poor	Very Good	100	
	evaluation					& Good		
	process of the	58.3	41.7	Nil	Nil	1		
	programme							
		1	Average	e Rating = 1	00%	1	1	

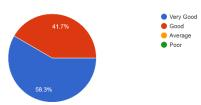
B) Graphical Representation of Teacher's Feedback on Curriculum



Overall transformation of students after the completion of course 11 responses



Overall evaluation process of the programme





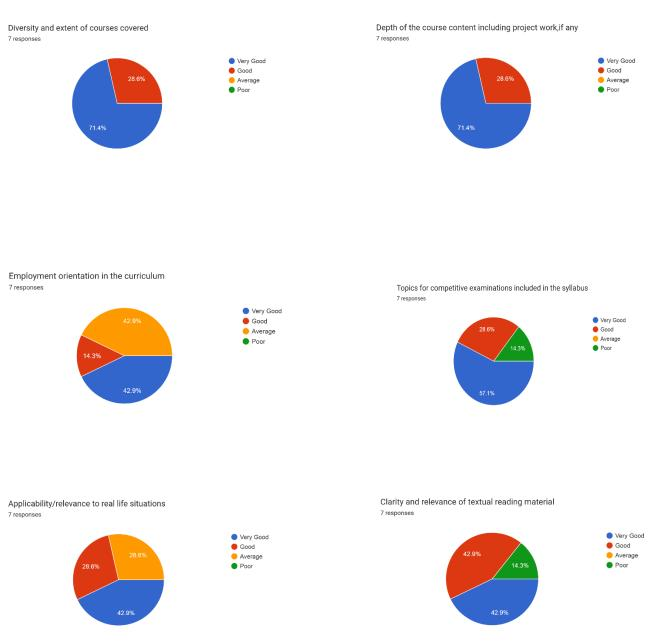
(C) Analysis Report of Alumni Feedback on Curriculum

Feedback was collected from the alumni about the various aspects such as, curriculum, facilities available, quality of teaching by feedback committee under the guidance of IQAC. Total 17 alumni responded through online process. Following are the findings of the feedback collected and analysis of the same.

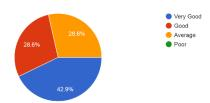
Que.	Suggestions	Opinions of the Students in Percentage				Scale of	% of
No.	by				Opinion	Opinion	
	Stakeholders	A	В	С	D		
1	Diversity and	Very Good	Good	Average	Poor	Very Good	100
	extent of	71.4	28.6	Nil	Nil	& Good	
	courses						
	covered						
2	Depth of the	Very Good	Good	Average	Poor	Very Good	100
	course content	78.4	28.6	Nil	Nil	& Good	
	including						
	project work,if						
	any						
3	Employment	Very Good	Good	Average	Poor	Very Good	57.2
	orientation in	42.9	14.3	42.9	Nil	& Good	
	the curriculum						
4	Topics for	Very Good	Good	Average	Poor	Very Good	85.7
	competitive	57.1	28.6	Nil	14.3	& Good	
	examinations						
	included in the						
	syllabus						
5	Applicability/r	Very Good	Good	Average	Poor	Very Good	71.5
	elevance to	42.9	28.6	28.6	Nil	& Good	
	real life						
	situations						
6	Clarity and	Very Good	Good	Average	Poor	Very Good	85.8
	relevance of	42.9	42.9	Nil	14.3	& Good	
	textual						
	reading						

	material						
7	Extent of	Very Good	Good	Average	Poor	Very Good	71.5
	participatory/					& Good	
	experiential	42.9	28.6	28.6	Nil		
	learning and						
	student						
	involvement			<u> </u>			2.7.0
8	Scope for the	Very Good	Good	Average	Poor	Very Good	85.8
	use of ICT	42.9	42.9	14.3	Nil	& Good	
9	Research	Very Good	Good	Average	Poor	Very Good	85.8
	orientation	42.9	42.9	Nil	14.3	& Good	
	obtained						
	during the						
10	programme		~ .				100
10	Overall	Very Good	Good	Average	Poor	Very Good	100
	evaluation					& Good	
	process	28.6	71.4	Nil	Nil		
			Averaş	ge Rating = 3	84.33		

Graphical Representation of Alumni Feedback on Curriculum 2021-2022



Extent of participatory/experiential learning and student involvement 7 $_{\mbox{\scriptsize responses}}$

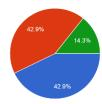


Scope for the use of ICT 7 responses



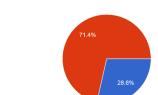


Research orientation obtained during the programme 7 responses





Overall evaluation process 7 responses







Mahatma Gandhi Vidyamandir's

Arts, Science and Commerce College, Harsul

Tal-Tryambakeshwar, Dist, Nashik, MS-422209

Feedback Report Academic Year- 2021-2022

The Feedback on curriculum was collected through online mode from all the stakeholders in the academic year 2021-2022. Feedback forms weblinks were sent to stakeholders (Students, Teachers, Alumni) who gave their response online. After receiving the feedback, the feedback committee compiles, analyzes and interprets it. Average rating of all the stakeholder's feedback response found to be 91%. After that, the Principal conducted a meeting with the faculty and informed about the feedback received from various stakeholders.

- 1. The Principal conducted a meeting with the faculty and informed about the feedback received from various stakeholders. He also instructed the faculty to overcome the negative findings if any and work accordingly.
- 2. In most of the feedback the emphasis was use of ICT tools and its usage between faculty and students. Considering this, the college increased the use of ICT tools in teaching-learning process.
- 3. It was also found in the feedback that the students demanded for the credit courses to be conducted according to CBCS pattern. With regards to this, the college has conducted 'Cyber Security Workshop' of 2 credits.
- 4. The computer programme was conducted for the students to make them employable in the market.
- 5. Infrastructure was developed for the conducive and healthy atmosphere of the college.
- 6. Most of the students participated in extracurricular and extension activities organized by the college.
- 7. The Alumni Association registration is in process to involve the distinguished alumni in the decision-making process.
- 8. The teachers started participating in Teachers Training Programme to update their knowledge in terms of the syllabus content and research.

D No.
PU/NS/ASC/
Q 48/(1993)
Harsul/Nashik
Maharashtra

Dr. M.R, Deshmukh

(Chairperson, IQAC)
PRINCIPAL

M. G. Vidyamandir's Arts, Science & Commerce College, Harsul, Tal.Tryambakenhwar, Dist.Nashik